How to get to Tokyo Tech from Nagatsuta station or Suzukakedai station

Riding on a taxi from Nagatsuta station

- Riding on a taxi is convenient if you have lots of bagage or you have a trouble to walk.
- It costs about 1,000 JPY from Nagatsuta station to Tokyo Tech Suzukakedai Campus.
- If you use a taxi, tell the driver "Tokyo Institute of Technology, Suzukake Hall" or show a map on the next page.

cf. The train costs 140 JPY.

東京工業大学 大学会館 神奈川県横浜市緑区長津田町4259




Exit at JR Nagatsuta station



Exit and go to the right

Tokyu Line



Go to the left to get on Den-en-toshi Line





Go to the left for Chuo-rinkan direction.



Go downstairs



Take a local train from #4.



Make sure that the train is local not express.



Leave Nagatsuta station. The second station is your destination "Suzukakedai".



Get off at Suzukakedai station and go downstairs.



Get out from the station and go to the left.



Follow the sign. It takes 5-10 minutes walk.



Go upstairs. There are two staircases, either of which can be taken.




Go upslope.



At the intersection, cross the street and go to the left.



After crossing the bridge, cross the street and enter Tokyo Tech.



Nice view! The destination is located around the arrow.




Go to the right.



Go downstairs and down the hill.





This is your destination, Suzukake Hall. The registration desk is located on the 3rd floor. The left is H1 building, the right, H2. The elevator is located at the right, H2 bldg.





The registration desk is located on the 3rd floor.







Enjoy BMEiCON2023.